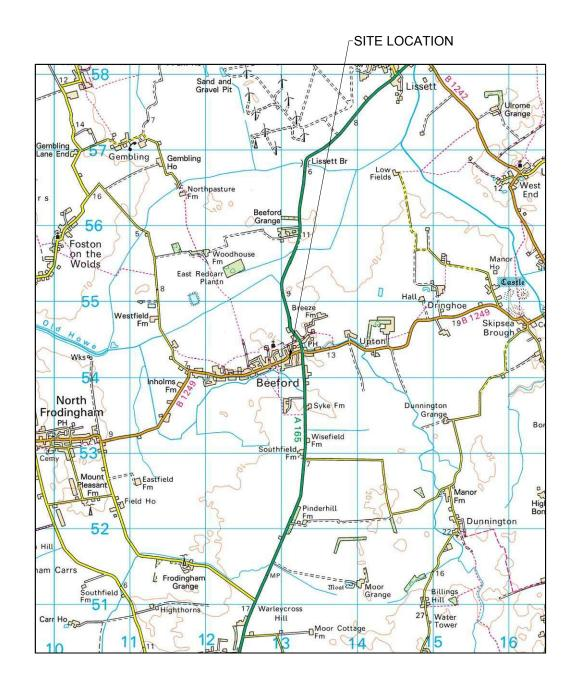
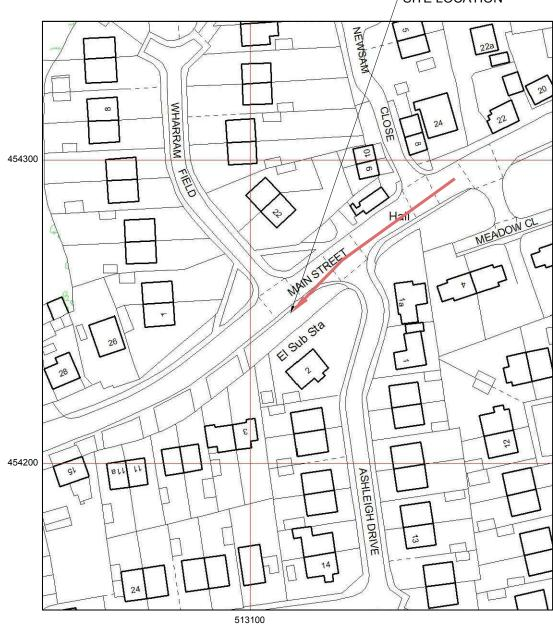
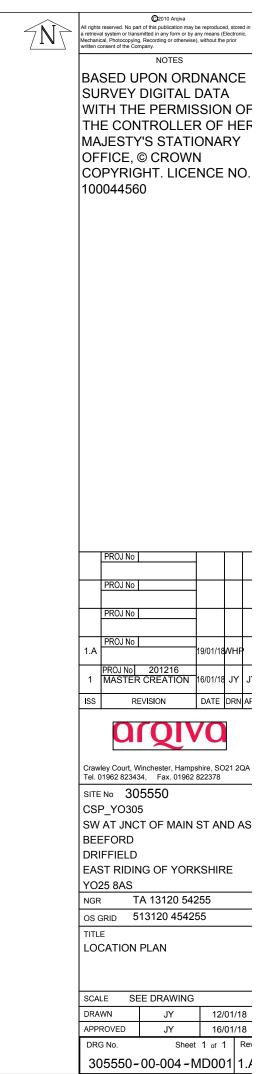
= ACCESS ROUTE TO SITE

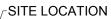


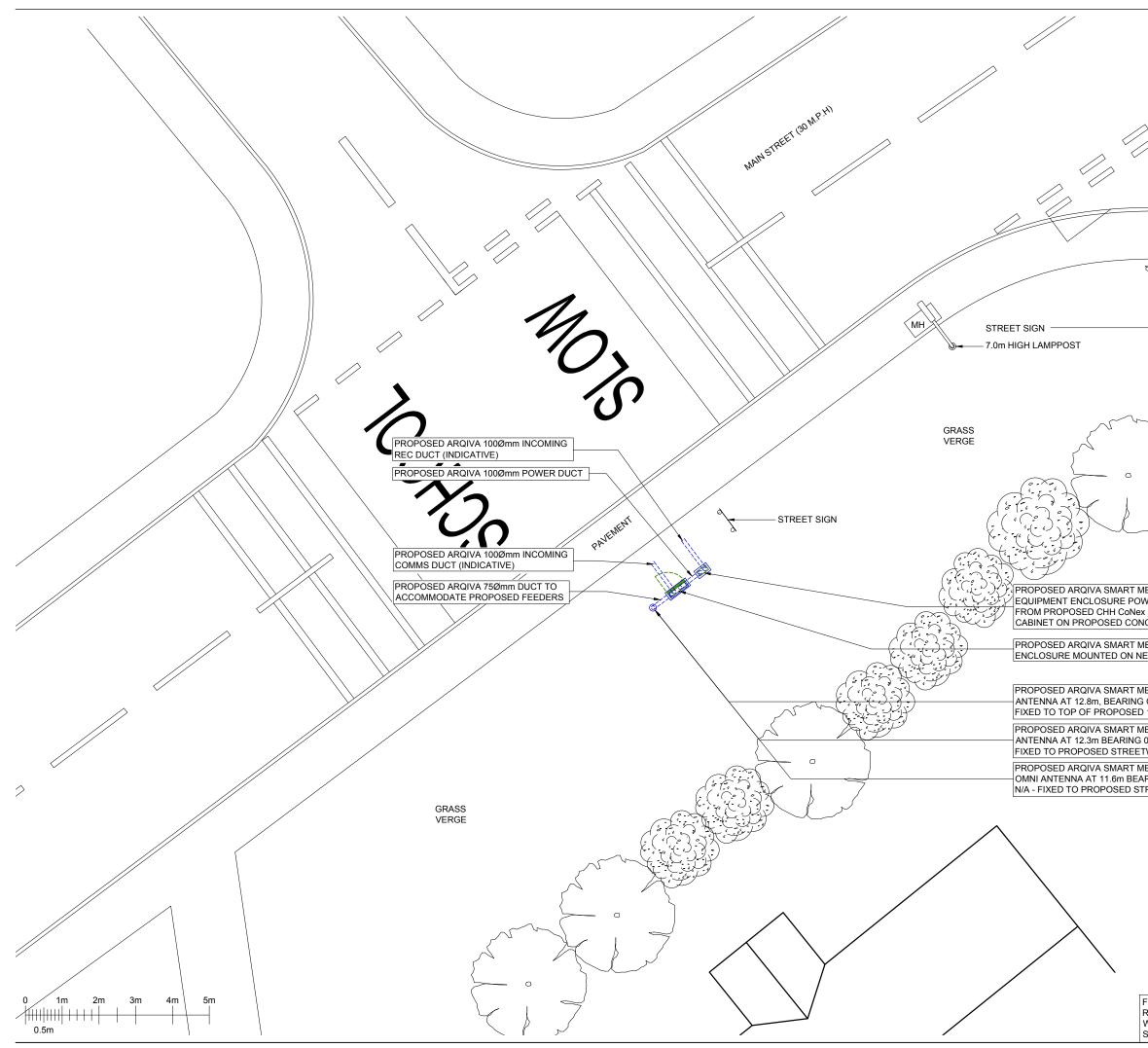




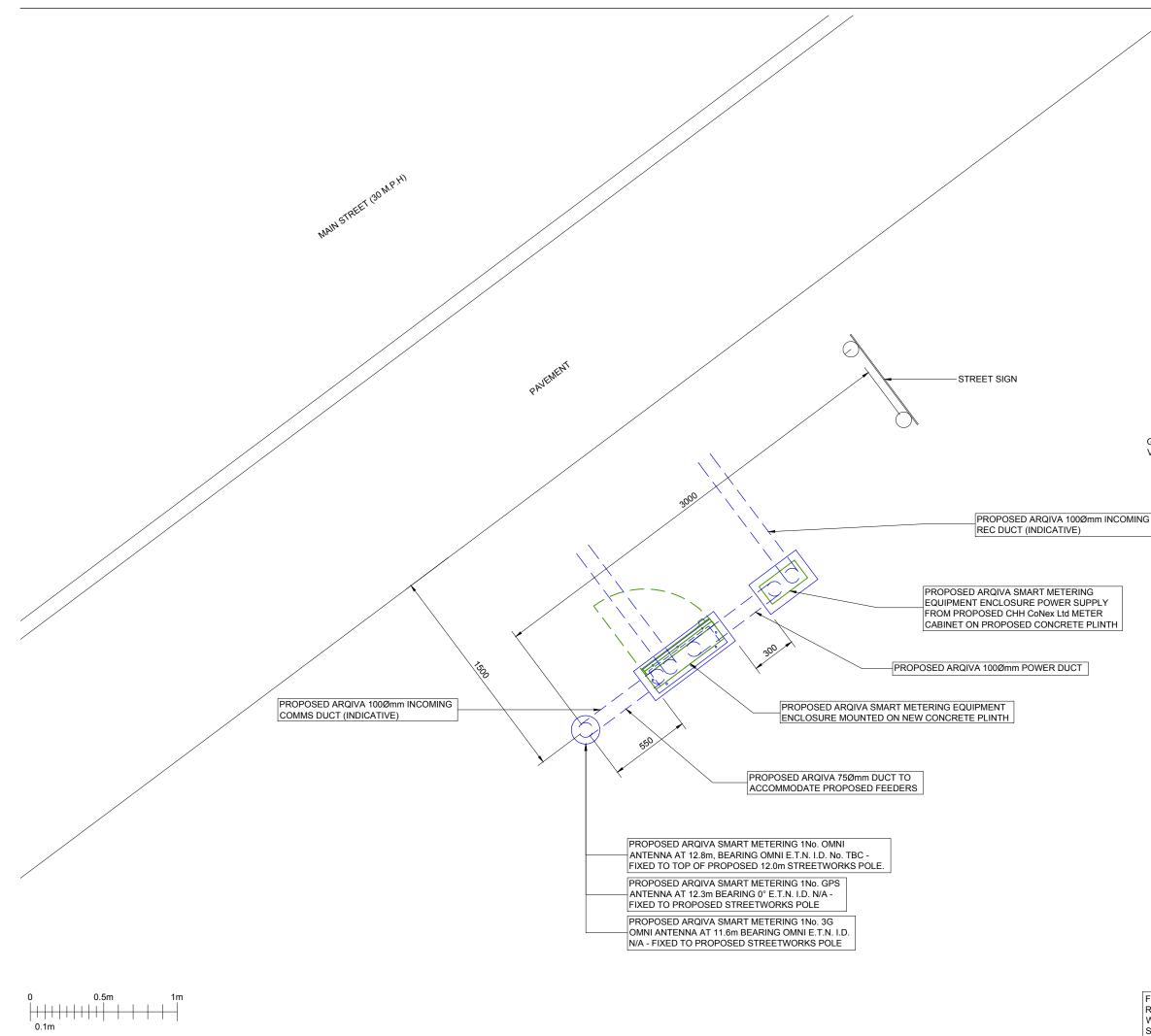
LOCATION PLAN SCALE 1:50,000







	C2010 All rights reserved. No part of this publication	
	a retrieval system or transmitted in any for Mechanical, Photocopying, Recording or	orm or by any means (Electronic,
$7N$ $\sim$	written consent of the Company.	
	NOT	ES
0 0		
ļ Č		
~~~~~~~~~~~~~~~~~~~~~~~~~~~~~~~~~~~~~~~		
$\langle \rangle$		
r $t$		
く てく /		
$\sim$		
$\langle \langle \langle \rangle \rangle$		
$\sim$		
$\mathcal{N}$	CELL No. YO	305
	PROJ No	
	PROJ No	
METERING	PROJ No	
WER SUPPLY ex Ltd METER		
NCRETE PLINTH	PROJ No	
	1.A	19/01/18/VHP
	PROJ No 20121	
NEW CONCRETE PLINTH	1 MASTER CREAT	
	ISS REVISION	
METERING 1No. OMNI	ISS REVISION	DATE DRN AF
G OMNI E.T.N. I.D. No. TBC -		
D 12.0m STREETWORKS POLE.	ulu	IVU
METERING 1No. GPS		
6 0° E.T.N. I.D. N/A -	Crawley Court, Winchester,	Hampshire, SO21 2QA
TWORKS POLE		01962 822378
METERING 1No. 3G	SITE No 305550	
ARING OMNI E.T.N. I.D.	CSP_YO305	
TREETWORKS POLE	SW AT JNCT OF M	IAIN ST AND AS
	BEEFORD	
	DRIFFIELD	
	EAST RIDING OF	VOBKCHIDE
	YO25 8AS	0 54255
	NGR TA 1312	
	OS GRID 513120	454255
	TITLE	
	SITE PLAN	
	PROPOSED	
	ARQIVA	
	SCALE 1:100	
	DRAWN JY	
FEINT DETAILS INDICATE LOCATIONS	APPROVED JY	
RESERVED FOR OTHER PROPOSALS	DRG No.	Sheet 1 of 1 Rev
WHICH MAY BE THE SUBJECT OF SEPARATE APPLICATIONS	305550 <del>-</del> 01-10	0-MD001 1./
		A:
		A



GRASS									
VERGE									
3	CE	LL N		YO305					
		PROJ N	0						
		PROJ N					_		
		1110011			1				
		PROJ N	0				<u> </u>		
		PROJ N							
	1.A	FROM			19/01/18	WHF			
	1	PROJ N MASTI		201216 CREATION	16/01/18	JY	J		
	ISS		REV	ISION	DATE	DRN	AF		
	Crawley Court, Winchester, Hampshire, SO21 2QA Tel. 01962 823434, Fax. 01962 822378								
	SITE No 305550								
	CSP YO305								
	SW AT JNCT OF MAIN ST AND AS								
	BEEFORD								
	DRIFFIELD								
				GOF YOR	KSHIF	RE			
	YO2	25 8AS		13120 54	255				
	OS GRID 513120 454255								
	TITL	-	010				_		
	SITE LAYOUT								
	PROPOSED								
	ARQIVA								
	SCALE 1:25								
	DRA	WN		JY	12/	01/1	8		
FEINT DETAILS INDICATE LOCATIONS		ROVED		JY		01/1	_		
RESERVED FOR OTHER PROPOSALS WHICH MAY BE THE SUBJECT OF	DRG No. Sheet 1 of 1 Rev								
SEPARATE APPLICATIONS	30	)5550	)-0	1-101 <i>-</i> 1	VD00		./		
							A:		

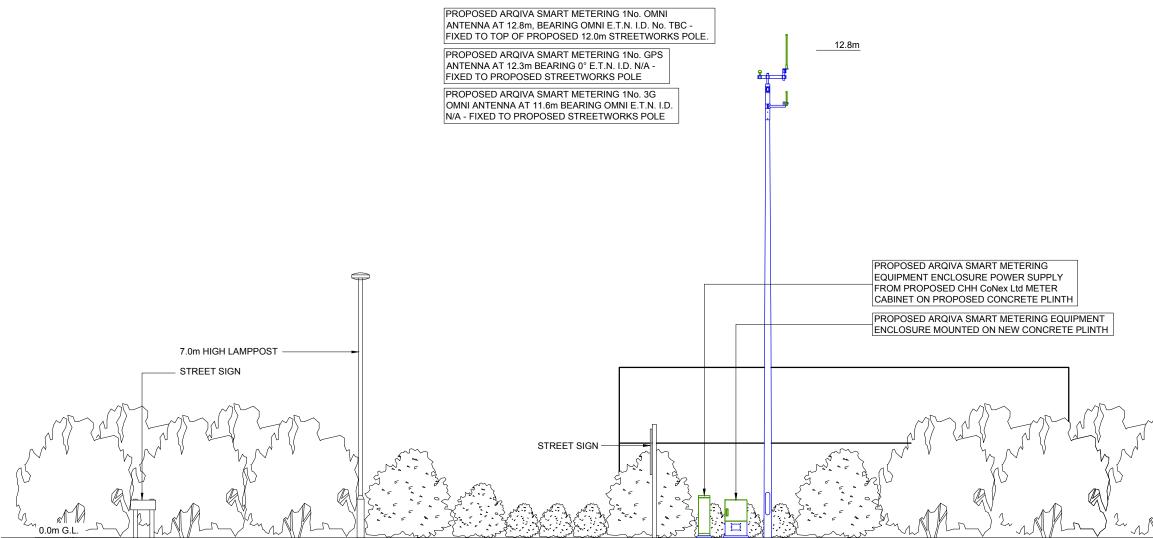
## G



C2010 Arqiva All rights reserved. No part of this publication may be reproduced, stored i a retrieval system or transmitted in any form or by any means (Electronic, Mechanical, Photocogving, Recording or otherwise), without the prior written consent of the Company.

NOTES

		PRC	POSED		ΙΝΙΑ Γ		IIS					1	C2010 Argiva	
								FEEDER	LNA/	No. OF	RET/	a retrieval system or tra Mechanical, Photocopy	part of this publication ma ansmitted in any form or b ing, Recording or otherwi	y any means (Electronic,
I.D. No.	ITEM	TYPE / SIZE	BEARING	HEIGHT				FEEDER TYPE	MHA	FEEDERS	VET	written consent of the 0	NOTES	r -
TBC	A1	SEFX-445		12.8m	0°	Tx/Rx		LCF12-50		1	NO	-	NOTES	
N/A N/A	A2 A3	SIRO SO-918-2	O E.T.N. OMNI	-	N/A		16.0m		Tx/Rx	1	NO	-		
N/A	A2	TRIMBLE BULLET III GPS	0° E.T.N.	12.8m 12.3m 11.6m	N/A	Tx/Rx Tx/Rx Tx/Rx	16.0m	LCF12-50 CNT400 CNT400	Tx/Rx	1	NO		<ul> <li>YO30</li> </ul>	5
		PROPOSED ARQIVA SM EQUIPMENT ENCLOSU FROM PROPOSED CH CABINET ON PROPOSE PROPOSED ARQIVA SM ENCLOSURE MOUNTED	RE POWER S CONex Ltd M D CONCRET	SUPPLY METER TE PLINTH RING EQU								PROJ No PROJ No 1.A		
												PROJ No 1 MASTE	RCREATION	16/01/18 JY 、
		326 326 326 326 326 326 326 326 326 326		NY AR		~~~~~~~~~~~~~~~~~~~~~~~~~~~~~~~~~~~~~~	JV N	24 Ar		NV MR		Crawley Court, Tel. 01962 823 SITE No 3 CSP_YO3 SW AT JN BEEFORD DRIFFIELI	05 CT OF MAIN D	2 822378 I ST AND AS
												YO25 8AS NGR OS GRID TITLE ELEVATIC PROPOSE ARQIVA	TA 13120 54 513120 4542 PN	255
										CATE LOCA		APPROVED	JY	16/01/18
										HER PROPO		DRG No.	Shee	et 1 of 1 Re
							M	/HICH MAY	' BE THF	SUBJECT (	OF		-01-150-	



NORTH WEST ELEVATION